


## NATO Response Force (NRF)

#### **Battle Group Arminius Headquarters** (PzBrig 21)






















## **BG Arminius Support Assets**

### PzArtBtl 215 (in direct support)









## **BG** Arminius Support Assets


### PzpiKp 200






# **BG Arminius Support Asset**





## **Combat Team Achilles**

Kompanie 2. Panzerbataillon 203 (2./203)



## **Combat Team Odysseus**

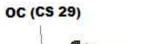


### **Combat Team Perseus**



## **Combat Team Hector**

#### B Squadron, LdSH(RC)







FO (CS 28)





B Sqn CSS Section (CS 25)







4 Troop, B Sqn, (CS 21)









5 Troop, B Sqn (CS 22)









6 Platoon, B Coy, 1 Bn PPCLI (CS I23)









## Combat Team Pegasus





CT CSS















**Attack Reconnaissance Platoon** 



**Attack Reconnaissance Platoon** 



**Attack Reconnaissance Platoon** 



**Attack Reconnaissance Platoon** 



**Medium Lift Platoon** 



**Medium Lift Platoon** 



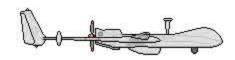
**Heavy Lift Platoon** 




x 4

#### **UAV Platoon**







## The Fine Print

#### Disclaimer:

The unit structures and actual vehicle images are representative of the units for Rolling Thunder: Op Rising Bear. Whilst the exact structures will be replicated to the best of our ability within the constraints of the Steel Beasts Pro PE models and scenario design, some of the individual units will differ.

#### Credits:

- Thankyou to the artists at "Shipbucket.com" for the use of your images and artwork in this battle book.
- Thankyou to the PzBtl 911 forum for their support and assistance in hosting this event.
- Thankyou to the all the members of BG ANZAC for the design, build, advice, moral support and play testing of this campaign.

